

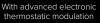
Fast Ev

Gas Instantaneous Water Heaters

Introducing the new Gas Instantaneous Water heater range from Ariston, a global leader in comfort. FAST EVO combines easiness of installation and high comfort. Thanks to its technology it can work even with very low water flow rate and water pressure. Rest assured in the knowledge that your comfort is in the most trustworthy of hands.



CONSTANT TEMPERATURE







010 745 9910



MAXIMUM SAFETY Flame, water, flue & overheat detection sensors



BATTERY POWERED Beat load shedding with battery ignition



WARRANTY 2 Year Warranty



ITALIAN DESIGN Designed by Umberto Palermo

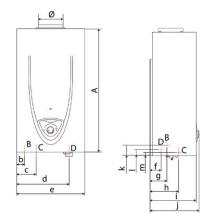
and conditions apply

info.za@ariston.com

www.ariston.com



Technical Information



- B. Hot water outlet 1/2"C. Gas Inlet 1/2"D. Cold water inlet 1/2"

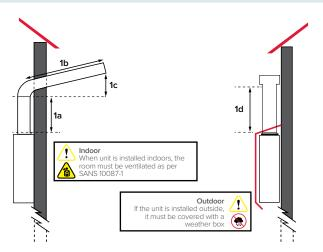
Fast Evo Features and Benefits

	Ø	9	b	С	d	е	f	g	h	i	j	k	I	m
16L	132	580	70	117	264	370	48	58,8	131,5	230	250	23	11,2	22,5

UNIT MUST BE INSTALLED WITH A FLUE

Flue Dimensions (mm)

	Ø	1a	1b	1c	1d
Fast Evo 16L	132	500	1000	80	600



Model name	Fast Evo ONT B 16 LPG		
Installation	Outdoor* or Indoor		
Gas type	LPG		
Gas Inlet pressure (kPa)	2,8		
Nominal flow rate (I/min)	16		
Δ T @ nominal flow rate (°C)	25		
Min flow rate (I/min)	>3		
Nominal heat input (max - min) (kW)	31,0 - 10,5		
Working pressure (max - min) (kPa)	1000 - 10		
Power supply	2x 1,5V Batteries		
Gas consumption (kg/h)	2,45		
Solar kit compatible	Yes		
Min ambient temperature (°C)	5		
NG conversion kit	Available		
Dimensions (h \times w \times d) (mm)	580 x 370 x 230		
Weight (kg)	11,1		

*Outdoor installation with weather cover

- / Continuous flame modulation via the NTC sensor located at the heater exchanger outlet (maximum temperature stability)
- / Minimum operating pressure of 0.1 bar
- / Also operates with a minimum water flow rate of 2 l/min
- / Up-to-date technology for complete safety
- / Electronic flame detection

